







'Empowering Our Communities'

Guidebook for Youth Professionals and Workers



Part 2

CONTACTS:

JUGEND FÜR EUROPA

YOUTH LINE GERMANY:

HTTPS://YOUTH-LINE.ORG/

INSTAGRAM

FACEBOOK

LINKEDIN

E-MAIL: YOUTHLINE.DE@GMAIL.COM



CHAPTER 5: PROMOTING PEACE: "LAW FOR SUSTAINABLE PEACE" LESSON

A5. WORKSHOP TITLE: UNDERSTANDING THE FOUNDATIONS OF SUSTAINABLE PEACE

Introduction:

Your role in fostering understanding about the foundations of sustainable peace is crucial in empowering young individuals to become active contributors to peaceful societies. This section of the tutorial aims to provide a comprehensive overview of the key elements that underpin sustainable peace, equipping youth with the knowledge and insights necessary to promote peacebuilding and conflict resolution.



Workshop Objectives:

- 1.To provide participants with a deep understanding of the core principles and elements of sustainable peace.
- 2. To explore the historical context and significance of peacebuilding efforts.
- 3. To empower participants to contribute to peacebuilding initiatives in their communities.

Agenda:

Introduction (10 minutes)

- Welcome participants and create a respectful and inclusive atmosphere.
- Briefly introduce the workshop's objectives, emphasizing the importance of sustainable peace for societal well-being.
- Share a relevant quote or story that highlights the impact of peace on communities.

Defining Sustainable Peace (15 minutes)

- Define sustainable peace and its multifaceted nature:
 - Inner Peace: Discuss the significance of personal well-being in contributing to collective peace.
 - Interpersonal Peace: Address the importance of harmonious relationships within communities.
 - Societal Peace: Explain how societal systems and structures influence peace.



Key Principles of Peace (20 minutes)

- Present the fundamental principles underlying sustainable peace:
 - Conflict Resolution: Discuss strategies for peacefully addressing conflicts and disagreements.
 - Social Justice: Explain the role of equality and fairness in fostering peaceful societies.
 - Human Rights: Address the importance of respecting and protecting human rights.

Historical Context of Peacebuilding (20 minutes)

- Explore the historical context of peacebuilding efforts:
 - Post-War Initiatives: Discuss notable examples of peacebuilding after conflicts.
 - Diplomacy and Dialogue: Highlight the role of negotiation and dialogue in preventing conflicts.

Break (10 minutes)

Interactive Group Activity: Analyzing Peacebuilding Case Studies (30 minutes)

- Divide participants into small groups.
- Provide each group with a peacebuilding case study from different parts of the world.
- Groups will analyze the case study, identify the strategies used, and present their findings to the larger group.

Roles of Individuals in Peacebuilding (20 minutes)

- Discuss how individuals can contribute to sustainable peace:
 - Promoting Tolerance: Address the significance of valuing diversity and promoting tolerance.
 - Civic Engagement: Explain how active citizenship can contribute to peacebuilding efforts.
 - Education for Peace: Highlight the role of education in fostering understanding and empathy.

Role of Government and Organizations (15 minutes)

- Present the role of governments and organizations in peacebuilding:
 - Policy and Legislation: Discuss how governments can create policies that promote peace.
 - NGO Initiatives: Explain how non-governmental organizations contribute to peacebuilding.

Q&A and Discussion (15 minutes)

 Open the floor for participants to ask questions, share their experiences, and engage in discussions on peacebuilding.

Action Plan and Closing (10 minutes)

- Encourage participants to develop a personal action plan for promoting peace in their communities.
- Summarize the key takeaways from the workshop, emphasizing the potential for individuals to contribute to sustainable peace.
- Express gratitude to the participants for their active engagement and commitment to creating peaceful societies.

By the end of this workshop, participants will have gained a comprehensive understanding of the foundations of sustainable peace. They will be equipped with the knowledge and inspiration to actively contribute to peacebuilding efforts, fostering harmonious relationships within their communities and beyond.

B5. WORKSHOP TITLE: EXPLORING THE ROLE OF LAW AND JUSTICE IN PEACEBUILDING

Introduction:

Your role in exploring the role of law and justice in peacebuilding is crucial in equipping young individuals with the knowledge and understanding necessary to promote a just and peaceful society. This section of the tutorial aims to provide a comprehensive overview of how law and justice systems contribute to peacebuilding efforts, empowering youth to actively engage in the pursuit of justice and the rule of law.



Workshop Objectives:

- 1. To provide participants with a comprehensive understanding of the pivotal role of law and justice in peacebuilding.
- 2. To explore the intersection of legal systems, human rights, and conflict resolution.
- 3. To empower participants to engage in meaningful discussions and actions related to justice and peace.

Agenda:

Introduction (10 minutes)

- Welcome participants and create an open and respectful environment.
- Briefly introduce the workshop's objectives, emphasizing the importance of law and justice in establishing lasting peace.
- Share a relevant quote or case study that illustrates the impact of legal systems on peacebuilding.

The Interplay of Law, Justice, and Peace (15 minutes)

- Define the concepts of law, justice, and peacebuilding:
 - Rule of Law: Discuss the importance of legal frameworks for maintaining order and fairness.
 - Restorative Justice: Address the concept of repairing harm and restoring relationships through justice.
 - Transitional Justice: Explain how societies address human rights abuses during transitions.



Human Rights and Peace (20 minutes)

- Discuss the connection between human rights and peacebuilding:
 - Universal Declaration of Human Rights: Introduce the fundamental rights that underpin peace.
 - Legal Protections: Explain how legal mechanisms safeguard human rights during and after conflicts.

Conflict Resolution and Legal Mechanisms (20 minutes)

- Explore the role of legal mechanisms in conflict resolution:
 - Mediation and Negotiation: Discuss how legal processes can facilitate peaceful resolution of disputes.
 - International Courts: Highlight the significance of international courts in addressing cross-border conflicts.

Break (10 minutes)

Interactive Group Activity: Case Study Analysis (30 minutes)

- Divide participants into small groups.
- Provide each group with a case study involving legal and justice issues in peacebuilding.
- Groups will analyze the case study, identify legal challenges, and propose solutions to promote peace.

Truth and Reconciliation Commissions (20 minutes)

- Discuss the role of truth and reconciliation commissions in post-conflict societies:
 - Healing and Reconciliation: Explain how these commissions promote healing and rebuilding relationships.
 - Addressing Historical Wrongs: Address the importance of acknowledging past injustices.

Community Engagement and Legal Empowerment (15 minutes)

- Present strategies for engaging communities in legal processes:
 - Legal Awareness: Highlight the importance of informing communities about their legal rights.
 - Grassroots Justice: Explain how community-led justice initiatives contribute to peacebuilding.

Q&A and Discussion (15 minutes)

 Open the floor for participants to ask questions, share their experiences, and engage in discussions on law, justice, and peacebuilding.

Action Plan and Closing (10 minutes)

- Encourage participants to develop an action plan for promoting justice and peace within their spheres of influence.
- Summarize the key takeaways from the workshop, emphasizing the role of law and justice in establishing sustainable peace.
- Express gratitude to the participants for their active engagement and commitment to fostering peaceful societies.

By the end of this workshop, participants will have gained a comprehensive understanding of the role of law and justice in peacebuilding. They will be equipped with insights and strategies to advocate for justice, engage with legal systems, and contribute to creating environments where justice and peace thrive hand in hand.

C5. WORKSHOP TITLE: FACILITATING PEACE EDUCATION AND CONFLICT RESOLUTION WORKSHOPS

Introduction:

Your role in facilitating peace education and conflict resolution workshops is essential in equipping young individuals with the knowledge, skills, and attitudes necessary to address conflicts and promote peaceful resolutions. This section of the tutorial aims to provide guidance on effectively designing and facilitating workshops that foster peace education and enhance conflict resolution skills among youth participants.



Workshop Objectives:

- 1. To equip participants with the skills and knowledge to effectively facilitate peace education and conflict resolution workshops.
- 2. To explore interactive and participatory methods for engaging diverse audiences in discussions about peace.
- 3. To empower participants to promote peaceful attitudes and behaviors within their communities.


Agenda:

Introduction (10 minutes)

- Welcome participants and set an atmosphere of collaboration and open dialogue.
- Introduce the workshop's objectives, emphasizing the importance of peace education and conflict resolution.
- Share a relevant story or quote that highlights the impact of education on fostering peaceful societies.

Understanding Peace Education (15 minutes)

- Define peace education and its significance:
 - Values and Attitudes: Explain how peace education cultivates values of empathy, tolerance, and respect.
 - Conflict Transformation: Address the role of education in transforming conflict into opportunities for growth.



Key Components of Effective Workshops (20 minutes)

- Present the essential components of successful peace education and conflict resolution workshops:
 - Interactive Activities: Discuss the value of experiential learning to engage participants.
 - Safe Space Creation: Address the importance of establishing an environment conducive to open discussions.
 - Conflict Styles Awareness: Introduce different conflict styles and their impact on group dynamics.

Engaging Activities for Peace Education (20 minutes)

- Share a variety of engaging activities for peace education workshops:
 - Role-Playing Scenarios: Explain how to use role-playing to simulate conflict situations and resolutions.
 - Group Discussions: Discuss the benefits of open dialogues on peace-related topics.
 - Storytelling: Highlight the power of stories to convey messages of peace and understanding.

Break (10 minutes)

Interactive Group Activity: Designing a Peace Education Workshop (30 minutes)

- Divide participants into small groups.
- Assign each group a peace-related topic (e.g., conflict resolution, empathy, cultural understanding).
- Groups will design a mini-workshop outline including objectives, activities, and discussion points.
- Groups will present their workshop ideas, fostering creativity and knowledge sharing.

Conflict Resolution Techniques (20 minutes)

- Discuss effective conflict resolution techniques for workshops:
 - Active Listening: Explain how active listening enhances understanding and empathy.
 - Mediation Skills: Address the role of mediators in facilitating peaceful resolutions.
 - Negotiation Strategies: Highlight negotiation skills for finding common ground.

Promoting Lasting Peaceful Behaviors (15 minutes)

- Present strategies for fostering lasting peaceful behaviors beyond the workshops:
 - Skill Transfer: Explain how participants can apply conflict resolution skills in their daily lives.
 - Community Involvement: Discuss how individuals can engage in local peace initiatives.

Q&A and Discussion (15 minutes)

• Open the floor for participants to ask questions, share experiences, and discuss challenges and insights related to peace education.

Action Plan and Closing (10 minutes)

- Encourage participants to create an action plan for conducting their own peace education workshops.
- Summarize the key takeaways from the workshop, emphasizing the potential impact of promoting peace education.
- Express gratitude to the participants for their commitment to fostering a culture of peace.

By the end of this workshop, participants will have gained practical skills and creative strategies for facilitating impactful peace education and conflict resolution workshops. They will be empowered to promote peaceful attitudes, transform conflicts, and contribute to building more harmonious communities.

D5. WORKSHOP TITLE: EMPOWERING YOUTH AS AGENTS OF POSITIVE CHANGE

Introduction:

As part of the Erasmus Plus project, empowering youth as agents of positive change is a fundamental objective. This section of the tutorial aims to provide guidance on how to foster and support the empowerment of young individuals, enabling them to take an active role in creating positive change in their communities and beyond. By nurturing their skills, knowledge, and mindset, we can empower young people to become influential catalysts for social progress and transformation.



Workshop Objectives:

- 1. To inspire adults to recognize and support the potential of youth as catalysts for positive change.
- 2. To explore strategies for nurturing youth leadership, creativity, and innovation.
- 3. To empower participants to engage with and mentor youth in their communities effectively.

Agenda:

Introduction (10 minutes)

- Welcome participants and create an atmosphere of enthusiasm and collaboration.
- Introduce the workshop's objectives, emphasizing the importance of youth empowerment for societal progress.
- Share a success story or example of youth-led initiatives that had a positive impact.

Understanding Youth Empowerment (15 minutes)

- Define youth empowerment and its significance:
 - Leadership Development: Explain how empowering youth fosters leadership skills and confidence.
 - Civic Engagement: Address the role of youth in contributing to their communities' well-being.



Nurturing Youth Leadership (20 minutes)

- Discuss strategies for nurturing youth leadership qualities:
 - Mentorship: Highlight the role of mentorship in guiding and inspiring young leaders.
 - Skill Development: Address the importance of offering skill-building opportunities.
 - Fostering Responsibility: Explain how providing responsibilities can enhance leadership growth.

Youth-Led Innovation and Creativity (20 minutes)

- Explore ways to encourage youth-led innovation and creativity:
 - Encouraging Ideas: Discuss the significance of creating a safe space for youth to share ideas.
 - Problem-Solving: Address how youth can contribute fresh perspectives to solving societal challenges.
 - Celebrating Diversity: Highlight the importance of diverse perspectives in fostering innovation.

Break (10 minutes)

Interactive Group Activity: Designing a Youth Empowerment Program (30 minutes)

- Divide participants into small groups.
- Assign each group a youth empowerment theme (e.g., environment, social justice, education).
- Groups will design a mock youth empowerment program, including activities, goals, and mentorship components.
- Groups will present their program ideas, fostering creativity and collaborative thinking.

Mentoring and Empowering Youth (20 minutes)

- Present effective mentoring techniques for empowering youth:
 - Active Listening: Discuss how active listening builds trust and understanding.
 - Encouragement and Feedback: Explain the importance of constructive feedback and praise.
 - Goal Setting: Address how goal-setting helps youth work towards positive change.

Supporting Youth-Led Initiatives (15 minutes)

- Discuss ways in which adults can support and amplify youth-led initiatives:
 - Advocacy: Highlight the role of adults in advocating for youth-led projects.
 - Resource Sharing: Address how to provide resources and platforms for youth initiatives.

Q&A and Discussion (15 minutes)

 Open the floor for participants to ask questions, share experiences, and engage in discussions on youth empowerment.

Action Plan and Closing (10 minutes)

- Encourage participants to develop an action plan for supporting and engaging with youth in their communities.
- Summarize the key takeaways from the workshop, emphasizing the potential impact of empowering youth.
- Express gratitude to the participants for their commitment to fostering positive change through youth empowerment.

By the end of this workshop, participants will have gained insights and practical strategies for empowering youth as agents of positive change. They will be inspired to play an active role in supporting and guiding youth, recognizing their potential to drive meaningful and lasting transformations within their communities.

CHAPTER 6: DESIGNING EFFECTIVE SOCIAL CAMPAIGNS

A6. WORKSHOP TITLE: DEVELOPING STRATEGIES FOR RAISING AWARENESS

Introduction:

In the context of the Erasmus Plus project, developing effective strategies for raising awareness is crucial for promoting social causes, advocating for change, and engaging communities. This section of the tutorial aims to provide guidance on how to develop impactful awareness-raising campaigns and initiatives that capture attention, inspire action, and drive positive social transformation. By understanding the key elements and employing strategic approaches, we can effectively raise awareness and mobilize individuals towards meaningful causes.



Workshop Objectives:

- 1. To equip participants with the skills to design effective awareness campaigns on various topics.
- 2. To explore creative and impactful strategies for reaching diverse audiences.
- 3. To empower participants to become advocates for positive change through awareness initiatives.

Agenda:

Introduction (10 minutes)

- Welcome participants and foster an atmosphere of creativity and collaboration.
- Introduce the workshop's objectives, highlighting the importance of raising awareness for societal progress.
- Share a relevant success story of an impactful awareness campaign.

Understanding the Power of Awareness (15 minutes)

- Discuss the significance of raising awareness:
 - Education and Empowerment: Explain how awareness campaigns educate and empower communities.
 - Behavior Change: Address how awareness can lead to positive shifts in attitudes and behaviors.



Elements of Successful Awareness Campaigns (20 minutes)

- Present key elements that contribute to effective awareness campaigns:
 - Clear Message: Discuss the importance of a concise and compelling message.
 - Target Audience: Explain how defining the target audience enhances campaign relevance.
 - Multi-Channel Approach: Highlight the value of using multiple communication platforms.

Creative Strategies for Raising Awareness (20 minutes)

- Explore creative strategies for capturing attention and engaging audiences:
 - Storytelling: Discuss the power of personal stories in conveying messages.
 - Visual Content: Address the impact of visual elements such as infographics and videos.
 - Interactive Events: Explain how workshops, webinars, and events can promote engagement.

Break (10 minutes)

Interactive Group Activity: Designing an Awareness Campaign (30 minutes)

- Divide participants into small groups.
- Assign each group a societal issue (e.g., environmental conservation, mental health, gender equality).
- Groups will design a mock awareness campaign, including messaging, visuals, and engagement methods.
- Groups will present their campaign ideas, fostering creativity and collaborative thinking.

Reaching Diverse Audiences (20 minutes)

- Discuss strategies for tailoring campaigns to diverse audiences:
 - Cultural Sensitivity: Address the importance of cultural awareness in communication.
 - Language and Accessibility: Explain the significance of using accessible language and formats.
 - Inclusivity: Highlight the value of inclusivity and representation in campaigns.

Online and Social Media Campaigns (15 minutes)

- Present the role of online platforms and social media in awareness campaigns:
 - Digital Reach: Discuss the potential for global impact through online campaigns.
 - Engagement Strategies: Address ways to encourage interaction and sharing.

Q&A and Discussion (15 minutes)

• Open the floor for participants to ask questions, share experiences, and discuss challenges and insights related to awareness campaigns.

Action Plan and Closing (10 minutes)

- Encourage participants to create an action plan for designing and implementing their own awareness campaigns.
- Summarize the key takeaways from the workshop, emphasizing the potential impact of raising awareness.
- Express gratitude to the participants for their commitment to advocating for positive change.

By the end of this workshop, participants will have gained practical skills and creative strategies for developing impactful awareness campaigns. They will be empowered to leverage their advocacy efforts for positive change and contribute to raising awareness on important societal issues.

B6. WORKSHOP TITLE: UTILIZING STORYTELLING AND COMPELLING MESSAGING

Introduction:

In the context of the Erasmus Plus project, utilizing storytelling and compelling messaging is a powerful tool for capturing attention, engaging emotions, and conveying impactful messages. This section of the tutorial aims to provide guidance on how to effectively incorporate storytelling techniques and create compelling messages that resonate with audiences, inspire action, and promote social change. By harnessing the power of narrative and crafting persuasive messaging, we can elevate the impact of our communication efforts and drive meaningful outcomes.



Workshop Objectives:

- 1. To equip participants with the skills to craft engaging and impactful stories and messages.
- 2. To explore the power of storytelling in conveying complex ideas and inspiring action.
- 3. To empower participants to communicate effectively and create meaningful connections through storytelling.

Agenda:

Introduction (10 minutes)

- Welcome participants and set a comfortable and creative workshop atmosphere.
- Introduce the workshop's objectives, highlighting the importance of storytelling for effective communication.
- Share a powerful story that showcases the impact of storytelling on inspiring change.

The Art of Storytelling (15 minutes)

- Discuss the essence of storytelling and its significance:
 - Emotional Connection: Explain how stories evoke emotions and resonate with audiences.
 - Simplifying Complex Ideas: Address how stories can simplify intricate concepts.



Crafting Compelling Messages (20 minutes)

- Present key principles for crafting impactful messages:
 - Clarity: Discuss the importance of clear and concise messaging.
 - Relevance: Explain how messages should resonate with the audience's needs and interests.
 - Call to Action: Highlight the value of including a clear call to action.

Storytelling Techniques (20 minutes)

- Explore techniques for effective storytelling:
 - Character Development: Explain how relatable characters enhance engagement.
 - Conflict and Resolution: Address the importance of a compelling storyline.
 - Authenticity: Highlight the value of genuine and relatable stories.

Break (10 minutes)

Interactive Group Activity: Creating a Compelling Story (30 minutes)

- Divide participants into small groups.
- Provide each group with a theme or topic (e.g., overcoming challenges, personal growth).
- Groups will collaboratively craft a short story using the provided theme.
- Groups will share their stories, fostering creativity and inspiration.

Connecting with Different Audiences (20 minutes)

- Discuss tailoring storytelling for diverse audiences:
 - Cultural Sensitivity: Address the importance of respecting cultural nuances.
 - Audience Needs: Explain the value of understanding audience preferences and expectations.

Visual and Multimedia Elements (15 minutes)

- Present the role of visual and multimedia elements in storytelling:
 - Visual Aids: Discuss how visuals enhance story comprehension and engagement.
 - Videos and Images: Highlight the impact of incorporating multimedia elements.

Q&A and Discussion (15 minutes)

• Open the floor for participants to ask questions, share experiences, and discuss challenges and insights related to storytelling.

Action Plan and Closing (10 minutes)

- Encourage participants to create an action plan for applying storytelling techniques in their communication.
- Summarize the key takeaways from the workshop, emphasizing the potential impact of compelling storytelling.
- Express gratitude to the participants for their commitment to effective communication.

By the end of this workshop, participants will have gained practical skills and creative strategies for crafting engaging stories and messages. They will be empowered to use storytelling as a powerful tool to convey ideas, inspire action, and create meaningful connections with their audiences.

C6. WORKSHOP TITLE: MOBILIZING COMMUNITIES FOR COLLECTIVE ACTION

Introduction:

In the context of the Erasmus Plus project, mobilizing communities for collective action plays a pivotal role in driving positive social change. This section of the tutorial aims to provide guidance on how to effectively mobilize communities, foster collaboration, and inspire individuals to come together towards a common goal. By empowering communities and harnessing their collective strength, we can create impactful movements that bring about tangible and sustainable transformation.



Workshop Objectives:

- 1. To empower participants with the skills to mobilize communities for collaborative and impactful action.
- 2. To explore effective strategies for building strong networks and partnerships.
- 3. To inspire participants to become catalysts for positive change through community mobilization.

Agenda:

Introduction (10 minutes)

- Welcome participants and set a collaborative and motivated workshop atmosphere.
- Introduce the workshop's objectives, emphasizing the importance of collective action for societal progress.
- Share an inspiring example of a successful community mobilization effort.

Understanding Collective Action (15 minutes)

- Define collective action and its significance:
 - Community Power: Discuss how collective action amplifies individual efforts.
 - Addressing Complex Issues: Explain how collaborative efforts can tackle complex challenges.



Building Strong Networks and Partnerships (20 minutes)

- Present strategies for building effective networks and partnerships:
 - Identifying Stakeholders: Explain how to identify key stakeholders and potential partners.
 - Collaborative Planning: Highlight the importance of planning and setting common goals.
 - Communication: Address the significance of open and effective communication.

Engaging and Empowering Communities (20 minutes)

- Explore methods for engaging and empowering communities:
 - Participatory Approaches: Discuss the value of involving community members in decision-making.
 - Capacity Building: Explain how to empower community members with necessary skills and knowledge.

Break (10 minutes)

Interactive Group Activity: Designing a Community Mobilization Campaign (30 minutes)

- Divide participants into small groups.
- Assign each group a community issue (e.g., environmental conservation, health awareness).
- Groups will collaboratively design a mock community mobilization campaign, including strategies and goals.
- Groups will present their campaign ideas, fostering creativity and collaboration.

Communication and Advocacy (20 minutes)

- Discuss effective communication and advocacy strategies for community mobilization:
 - Tailoring Messages: Explain how to communicate messages that resonate with the community.
 - Storytelling: Highlight the role of storytelling in conveying the campaign's impact.
 - Grassroots Advocacy: Address the importance of advocating for change at the local level.

Sustaining Momentum (15 minutes)

- Present strategies for sustaining community mobilization efforts:
 - Long-Term Planning: Discuss the significance of setting long-term goals and strategies.
 - Celebrating Achievements: Explain how celebrating successes boosts community morale.

Q&A and Discussion (15 minutes)

• Open the floor for participants to ask questions, share experiences, and discuss challenges and insights related to community mobilization.

Action Plan and Closing (10 minutes)

- Encourage participants to create an action plan for mobilizing their own communities.
- Summarize the key takeaways from the workshop, emphasizing the potential impact of collective action.
- Express gratitude to the participants for their commitment to fostering positive change through community mobilization.

By the end of this workshop, participants will have gained practical skills and strategies for mobilizing communities for collective action. They will be empowered to initiate and lead efforts that bring people together for positive change, fostering a sense of ownership and commitment to their communities' well-being.

D6. WORKSHOP TITLE: EVALUATING THE IMPACT OF SOCIAL CAMPAIGNS

Introduction:

In the context of the Erasmus Plus project, evaluating the impact of social campaigns is essential to assess the effectiveness of our efforts and make informed decisions for future initiatives. This section of the tutorial aims to provide guidance on how to effectively evaluate the impact of social campaigns, measure outcomes, and gather valuable insights. By conducting thorough evaluations, we can enhance the success of our campaigns, refine our strategies, and create meaningful and sustainable change.



Workshop Objectives:

- 1. To equip participants with the skills to effectively evaluate the impact of social campaigns.
- 2. To explore methods for measuring both short-term and long-term outcomes.
- 3. To empower participants to enhance the effectiveness of their future campaigns through evidence-based evaluation.

Agenda:

Introduction (10 minutes)

- Welcome participants and create an environment of curiosity and inquiry.
- Introduce the workshop's objectives, emphasizing the importance of impact evaluation for campaign effectiveness.
- Share a case study that showcases the significance of evaluating social campaigns.

Understanding Impact Evaluation (15 minutes)

- Define impact evaluation and its significance:
 - Evidence-Based Decision-Making: Explain how impact evaluation guides informed choices.
 - Continuous Improvement: Discuss how evaluation contributes to improving campaign strategies.



Key Concepts in Impact Evaluation (20 minutes)

- Present key concepts for effective impact evaluation:
 - Outputs vs. Outcomes: Address the difference between campaign outputs and the actual impact on target audiences.
 - Baseline Data: Explain the importance of collecting baseline data for comparison.
 - Long-Term Impact: Discuss the significance of evaluating both short-term and long-term effects.

Methods for Impact Measurement (20 minutes)

- Explore methods for measuring the impact of social campaigns:
 - Surveys and Questionnaires: Discuss the value of gathering feedback from campaign participants.
 - Focus Groups: Explain how focus groups provide qualitative insights into impact.
 - Data Analysis: Highlight the role of data analysis in deriving meaningful conclusions.

Break (10 minutes)

Interactive Group Activity: Designing an Impact Evaluation Plan (30 minutes)

- Divide participants into small groups.
- Provide each group with a mock campaign scenario.
- Groups will collaboratively design an impact evaluation plan, including measurement methods and indicators.
- Groups will present their plans, fostering creativity and strategic thinking.

Interpreting and Communicating Results (20 minutes)

- Discuss strategies for interpreting and communicating impact evaluation results:
 - Data Visualization: Explain how to present data in a visually appealing manner.
 - Clear Reporting: Address the importance of clear and concise reporting.
 - Lessons Learned: Highlight the value of sharing insights and lessons from the evaluation process.

Continuous Improvement and Adaptation (15 minutes)

- Present the concept of using evaluation for continuous improvement:
 - Feedback Loop: Explain how evaluation results inform future campaign strategies.
 - Adaptation: Discuss the importance of adapting campaigns based on evaluation findings.

Q&A and Discussion (15 minutes)

• Open the floor for participants to ask questions, share experiences, and discuss challenges and insights related to impact evaluation.

Action Plan and Closing (10 minutes)

- Encourage participants to create an action plan for incorporating impact evaluation in their future campaigns.
- Summarize the key takeaways from the workshop, emphasizing the potential impact of evidence-based evaluation.
- Express gratitude to the participants for their commitment to enhancing campaign effectiveness.

By the end of this workshop, participants will have gained practical skills and knowledge for evaluating the impact of social campaigns. They will be empowered to design and implement evidence-based evaluation strategies, leading to more effective and impactful future campaigns.

CHAPTER 7: ENHANCING THE QUALITY OF YOUTH WORK THROUGH INNOVATION

A7. WORKSHOP TITLE: EXPLORING INNOVATIVE METHODOLOGIES AND APPROACHES

Introduction:

In the context of the Erasmus Plus project, exploring innovative methodologies and approaches is crucial for enhancing the quality of youth work and promoting meaningful learning experiences. This section of the tutorial aims to provide guidance on how to explore and adopt innovative methodologies and approaches that can enrich youth work practices. By embracing innovation, we can engage and empower young people in new and exciting ways, fostering their personal and professional development.



Workshop Objectives:

- 1.To introduce participants to innovative methodologies and approaches for addressing complex challenges.
- 2. To explore creative problem-solving techniques and foster a culture of innovation.
- 3. To empower participants to apply innovative thinking to their work and projects.

Agenda:

Introduction (10 minutes)

- Welcome participants and create an atmosphere of curiosity and open-mindedness.
- Introduce the workshop's objectives, emphasizing the importance of innovation in problem-solving.
- Share a brief story or example of how innovative approaches have led to significant outcomes.

Understanding Innovation (15 minutes)

- Define innovation and its significance:
 - Addressing Complexity: Explain how innovation can tackle complex challenges effectively.
 - Continuous Improvement: Discuss how innovation fosters growth and adaptation.



Key Principles of Innovation (20 minutes)

- Present key principles for fostering innovation:
 - Creativity and Divergent Thinking: Explain the value of generating diverse ideas.
 - Risk-Taking: Highlight the role of calculated risks in innovative endeavors.
 - Collaboration and Interdisciplinary Approaches: Address the importance of diverse perspectives.

Exploring Innovative Methodologies (20 minutes)

- Introduce innovative methodologies and approaches:
 - Design Thinking: Explain the stages of empathizing, defining, ideating, prototyping, and testing.
 - Agile Methodology: Discuss the iterative and adaptable nature of the agile approach.
 - Human-Centered Design: Address the significance of putting end-users at the center of design.

Break (10 minutes)

Interactive Group Activity: Applying Design Thinking (30 minutes)

- Divide participants into small groups.
- Provide each group with a mock problem or challenge.
- Groups will apply the design thinking process to brainstorm solutions.
- Groups will present their solutions, fostering creativity and collaborative problem-solving.

Incorporating Innovation in Practice (20 minutes)

- Discuss strategies for incorporating innovative approaches in participants' work:
 - Incremental Innovation: Explain how small changes can lead to significant improvements.
 - Promoting a Culture of Innovation: Highlight the role of leadership in fostering an innovative environment.

Ethical Considerations (15 minutes)

- Address ethical considerations related to innovation:
 - Balancing Risks and Benefits: Discuss the importance of considering potential consequences.
 - Inclusivity and Accessibility: Explain how innovation should benefit all stakeholders.

Q&A and Discussion (15 minutes)

• Open the floor for participants to ask questions, share experiences, and discuss challenges and insights related to innovation

Action Plan and Closing (10 minutes)

- Encourage participants to create an action plan for incorporating innovative approaches in their projects.
- Summarize the key takeaways from the workshop, emphasizing the potential impact of innovative thinking.
- Express gratitude to the participants for their commitment to fostering innovative solutions.

By the end of this workshop, participants will have gained insights into innovative methodologies and approaches for addressing challenges creatively. They will be empowered to apply innovative thinking in their work, fostering a culture of continuous improvement and adaptability.

B7. WORKSHOP TITLE: INCORPORATING TECHNOLOGY FOR CREATIVE YOUTH WORK PRACTICES

Introduction:

Incorporating technology for creative youth work practices can enhance engagement, creativity, and learning outcomes for young people. This section of the tutorial aims to provide guidance on how to effectively utilize technology in youth work activities, fostering innovative and impactful experiences. By embracing digital tools, platforms, and creative applications, we can create dynamic and interactive environments that empower young people to explore their passions, develop new skills, and express themselves.



Workshop Objectives:

- 1. To equip participants with the skills to effectively integrate technology into their youth work practices.
- 2. To explore innovative ways of engaging and empowering young people through technology.
- 3. To inspire participants to harness the potential of technology for creative and impactful youth work

Agenda:

Introduction (10 minutes)

- Welcome participants and create an atmosphere of enthusiasm for exploring technology.
- Introduce the workshop's objectives, highlighting the role of technology in enhancing youth work practices.
- Share a brief success story of using technology to engage young people in meaningful activities.

Understanding the Role of Technology in Youth Work (15 minutes)

- Discuss the significance of technology in youth engagement:
 - Digital Natives: Explain how technology is an integral part of young people's lives.
 - Expanded Outreach: Address how technology can reach and connect with a wider audience.



Key Technologies for Creative Youth Work (20 minutes)

- Present key technologies that can enhance youth work practices:
 - Social Media Platforms: Explain how to leverage social media for engagement and communication.
 - Online Collaboration Tools: Discuss the value of platforms for virtual teamwork and project management.
 - Digital Content Creation Tools: Highlight resources for creating engaging digital content.

Exploring Innovative Approaches (20 minutes)

- Introduce innovative ways to use technology in youth work:
 - Virtual Workshops and Events: Discuss the benefits of online workshops for skill development.
 - Gamification: Explain how gamified activities can increase engagement and motivation.
 - Online Mentoring and Support: Address the potential of technology for providing remote guidance.

Break (10 minutes)

Interactive Group Activity: Designing a Digital Youth Engagement Strategy (30 minutes)

- Divide participants into small groups.
- Assign each group a youth engagement scenario (e.g., leadership development, mental health support).
- Groups will collaboratively design a digital engagement strategy using technology.
- Groups will present their strategies, fostering creativity and collaborative planning.

Ethical Considerations and Online Safety (20 minutes)

- Discuss ethical considerations and online safety in digital youth work:
 - Privacy Protection: Address the importance of safeguarding participants' personal information.
 - Digital Literacy: Explain how to educate young people about responsible online behavior.

Sustaining Digital Engagement (15 minutes)

- Present strategies for sustaining digital youth engagement efforts:
 - Feedback and Adaptation: Discuss the role of continuous improvement based on user feedback.
 - Creating Community: Highlight the value of fostering a sense of belonging among participants.

Q&A and Discussion (15 minutes)

• Open the floor for participants to ask questions, share experiences, and discuss challenges and insights related to using technology in youth work.

Action Plan and Closing (10 minutes)

- Encourage participants to create an action plan for integrating technology into their youth work practices.
- Summarize the key takeaways from the workshop, emphasizing the potential impact of technology-enhanced youth engagement.
- Express gratitude to the participants for their commitment to creative and impactful youth work.

By the end of this workshop, participants will have gained practical skills and insights into effectively incorporating technology into their youth work practices. They will be empowered to use technology as a tool for creative engagement, fostering meaningful connections with young people and enhancing the impact of their youth work initiatives.

C7. WORKSHOP TITLE: PROMOTING ENTREPRENEURIAL SKILLS AND MINDSET

Introduction:

Promoting entrepreneurial skills and mindset among young people is essential for fostering innovation, creativity, and self-reliance. This section of the tutorial aims to provide guidance on how to cultivate entrepreneurial skills and develop an entrepreneurial mindset in youth work settings. By equipping young people with the tools and mindset necessary to identify opportunities, take calculated risks, and turn their ideas into reality, we empower them to become proactive and enterprising individuals.



Workshop Objectives:

- 1. To equip participants with entrepreneurial skills and mindset for personal and professional growth.
- 2. To explore key aspects of entrepreneurship, including creativity, innovation, and problem-solving.
- 3. To inspire participants to apply entrepreneurial thinking to various aspects of their lives.

Agenda:

Introduction (10 minutes)

- Welcome participants and create an atmosphere of curiosity and possibility.
- Introduce the workshop's objectives, emphasizing the importance of an entrepreneurial mindset.
- Share a success story of an individual who transformed their passion into a successful venture.

Understanding Entrepreneurship (15 minutes)

- Define entrepreneurship and its significance:
 - Creativity and Innovation: Explain how entrepreneurs identify opportunities for innovation.
 - Problem-Solving: Discuss how entrepreneurs address challenges through creative solutions.



Key Elements of an Entrepreneurial Mindset (20 minutes)

- Present key aspects of an entrepreneurial mindset:
 - Adaptability: Discuss the importance of embracing change and uncertainty.
 - Resilience: Explain how entrepreneurs bounce back from failures and setbacks.
 - Risk-Taking: Highlight the role of calculated risks in entrepreneurial endeavors.

Exploring Entrepreneurial Skills (20 minutes)

- Introduce essential skills for entrepreneurs:
 - Networking and Relationship-Building: Discuss the value of building a strong professional network.
 - Communication and Pitching: Address the significance of effectively conveying ideas to stakeholders.
 - Financial Literacy: Explain how entrepreneurs manage finances and make informed decisions.

Break (10 minutes)

Interactive Group Activity: Ideation and Problem-Solving Challenge (30 minutes)

- Divide participants into small groups.
- Provide each group with a problem statement or challenge.
- Groups will brainstorm innovative solutions using an entrepreneurial approach.
- Groups will present their solutions, fostering creativity and collaborative problem-solving.

Applying Entrepreneurial Mindset in Different Contexts (20 minutes)

- Discuss applying entrepreneurial thinking beyond business:
 - Personal Development: Explain how an entrepreneurial mindset enhances personal growth.
 - Career Advancement: Highlight how entrepreneurial skills are valuable in any profession.
 - Social Impact: Address how entrepreneurs drive positive change in communities.

Developing a Personal Entrepreneurial Action Plan (15 minutes)

- Guide participants in creating an action plan for applying entrepreneurial mindset and skills:
 - Set Goals: Encourage participants to set short-term and long-term entrepreneurial goals.
 - Identify Steps: Discuss breaking down goals into actionable steps.
 - Continuous Learning: Emphasize the importance of ongoing learning and skill development.

Q&A and Discussion (15 minutes)

• Open the floor for participants to ask questions, share experiences, and discuss challenges and insights related to developing an entrepreneurial mindset.

Action Plan and Closing (10 minutes)

- Encourage participants to commit to their entrepreneurial action plans.
- Summarize the key takeaways from the workshop, emphasizing the potential impact of entrepreneurial thinking.
- Express gratitude to the participants for their commitment to fostering an entrepreneurial mindset.

By the end of this workshop, participants will have gained practical skills and insights into developing an entrepreneurial mindset. They will be empowered to apply entrepreneurial thinking in various aspects of their lives, fostering creativity, innovation, and resilience for personal and professional growth.

D7. WORKSHOP TITLE: CREATING SPACES FOR EXPERIMENTATION AND LEARNING

Introduction:

Creating spaces for experimentation and learning is crucial for fostering innovation, growth, and personal development among young people. This section of the tutorial aims to provide guidance on how to establish environments that encourage curiosity, risk-taking, and continuous learning. By creating these spaces, we empower young individuals to explore their interests, test ideas, and acquire valuable skills that will serve them well in their personal and professional lives.



Workshop Objectives:

- 1.To empower participants with the skills to design and facilitate learning environments that encourage experimentation and growth.
- 2. To explore strategies for fostering a culture of continuous learning and innovation.
- 3. To inspire participants to create spaces where individuals can explore new ideas and embrace change.

Agenda:

Introduction (10 minutes)

- Welcome participants and set a tone of exploration and openness.
- Introduce the workshop's objectives, emphasizing the importance of creating learning spaces.
- Share a story that highlights the transformative power of experimentation and learning.

Understanding Experimentation and Learning Spaces (15 minutes)

- Define experimentation and learning spaces and their significance:
 - Growth Mindset: Explain how these spaces encourage individuals to embrace challenges.
 - Innovation: Discuss how experimentation leads to innovative solutions.



Key Principles of Creating Learning Spaces (20 minutes)

- Present key principles for designing effective learning environments:
 - Psychological Safety: Explain how a safe space encourages risk-taking and creativity.
 - Open Communication: Discuss the importance of open dialogue and ideasharing.
 - Flexibility: Highlight the value of adaptability in learning spaces.

Exploring Strategies for Encouraging Experimentation (20 minutes)

- Introduce strategies for promoting experimentation and learning:
 - Encouraging Curiosity: Discuss the role of curiosity in driving exploration.
 - Embracing Failure: Address the importance of viewing failure as a learning opportunity.
 - Feedback Culture: Explain how constructive feedback enhances growth.

Break (10 minutes)

Interactive Group Activity: Designing a Collaborative Learning Space (30 minutes)

- Divide participants into small groups.
- Provide each group with a scenario (e.g., workplace, community center) to design a learning space.
- Groups will collaboratively design a space that encourages experimentation and growth.
- Groups will present their designs, fostering creativity and collaborative planning.

Fostering a Culture of Continuous Learning (20 minutes)

- Discuss strategies for fostering continuous learning in various settings:
 - Skill Development: Explain how ongoing learning enhances personal and professional growth.
 - Adaptation: Highlight how learning fosters adaptability in the face of change.
 - Knowledge Sharing: Address the role of shared learning in community building.

Overcoming Challenges and Resistance (15 minutes)

- Address common challenges and resistance to creating learning spaces:
 - Comfort Zones: Discuss how to encourage individuals to step out of their comfort zones.
 - Fear of Failure: Explain how to shift perceptions about failure.

Q&A and Discussion (15 minutes)

• Open the floor for participants to ask questions, share experiences, and discuss challenges and insights related to creating learning spaces.

Action Plan and Closing (10 minutes)

- Encourage participants to create an action plan for implementing the strategies learned.
- Summarize the key takeaways from the workshop, emphasizing the potential impact of fostering learning spaces.
- Express gratitude to the participants for their commitment to creating spaces for experimentation and growth.


By the end of this workshop, participants will have gained practical skills and insights into creating spaces that encourage experimentation and growth. They will be empowered to design learning environments where individuals can explore new ideas, embrace change, and contribute to a culture of continuous learning and innovation.

CHAPTER 8: EFFECTIVE COMMUNICATION SKILLS

A8. WORKSHOP TITLE: DEVELOPING ACTIVE LISTENING AND EMPATHY

Introduction:

Developing active listening and empathy skills is crucial for effective communication, building meaningful relationships, and promoting understanding and inclusivity. This section of the tutorial aims to provide guidance on how to cultivate active listening skills and empathy in youth work settings. By fostering these qualities, we empower young individuals to engage in compassionate and empathetic interactions, enhancing their personal and professional growth.



Workshop Objectives:

- 1. To equip participants with the skills to enhance their active listening abilities.
- 2.To explore the importance of empathy in effective communication and relationship building.
- 3. To inspire participants to create more meaningful connections by practicing active listening and empathy.


Agenda:

Introduction (10 minutes)

- Welcome participants and create an atmosphere of openness and connection.
- Introduce the workshop's objectives, emphasizing the significance of active listening and empathy.
- Share a story that showcases the transformative impact of effective listening and empathy.

Understanding Active Listening (15 minutes)

- Define active listening and its significance:
 - Building Connection: Explain how active listening fosters deeper connections.
 - Improved Understanding: Discuss how active listening leads to better comprehension.



Key Elements of Active Listening (20 minutes)

- Present key elements of active listening:
 - Attentive Body Language: Explain how body language signals engagement.
 - Reflective Responses: Discuss the importance of paraphrasing and summarizing to show understanding.
 - Withholding Judgment: Highlight the value of suspending judgments during conversations.

Exploring the Role of Empathy (20 minutes)

- Discuss the importance of empathy in communication:
 - Perspective-Taking: Explain how empathy involves understanding another's point of view.
 - Emotional Connection: Address how empathy creates emotional bonds.

Break (10 minutes)

Interactive Group Activity: Practicing Active Listening and Empathy (30 minutes)

- Divide participants into pairs.
- Provide each pair with a scenario or topic for discussion.
- Partners will take turns sharing while their partner practices active listening and shows empathy.
- Partners will switch roles, fostering experiential learning.

Applying Active Listening and Empathy in Various Contexts (20 minutes)

- Discuss the application of active listening and empathy beyond one-on-one conversations:
 - Group Dynamics: Explain how these skills enhance group discussions and teamwork.
 - Leadership: Highlight the role of active listening and empathy in effective leadership.

Developing Empathetic Responses (15 minutes)

- Guide participants in developing empathetic responses:
 - Reflecting Feelings: Discuss the importance of acknowledging emotions.
 - Validation: Explain how validating another's experience fosters connection.

Q&A and Discussion (15 minutes)

• Open the floor for participants to ask questions, share experiences, and discuss challenges and insights related to active listening and empathy.

Action Plan and Closing (10 minutes)

- Encourage participants to create an action plan for incorporating active listening and empathy into their daily interactions.
- Summarize the key takeaways from the workshop, emphasizing the potential impact of enhanced communication skills.
- Express gratitude to the participants for their commitment to developing active listening and empathy.

By the end of this workshop, participants will have gained practical skills and insights into enhancing their active listening abilities and practicing empathy. They will be empowered to create more meaningful connections, improve communication, and build stronger relationships in various personal and professional contexts.

B8. WORKSHOP TITLE: ENHANCING VERBAL AND NON-VERBAL COMMUNICATION SKILLS

Introduction:

Effective communication is the cornerstone of meaningful connections, successful collaborations, and positive interactions. This section of the tutorial aims to equip young individuals with the knowledge and skills to enhance their verbal and non-verbal communication abilities. By understanding the power of communication and developing proficiency in both verbal and non-verbal cues, we empower young people to express themselves confidently and engage with others effectively.



Workshop Objectives:

- 1. To equip participants with the skills to improve both their verbal and non-verbal communication abilities.
- 2. To explore the impact of effective communication on personal and professional relationships.
- 3. To inspire participants to become more confident and effective communicators.

Agenda:

Introduction (10 minutes)

- Welcome participants and create an environment of enthusiasm for improving communication skills.
- Introduce the workshop's objectives, highlighting the significance of effective communication.
- Share a success story that illustrates the transformative power of enhanced communication.

Understanding Effective Communication (15 minutes)

- Define effective communication and its importance:
 - Building Relationships: Explain how effective communication fosters strong connections.
 - Clarity and Understanding: Discuss how communication impacts comprehension.



Verbal Communication Techniques (20 minutes)

- Present key techniques for improving verbal communication:
 - Clear Articulation: Address the importance of speaking clearly and distinctly.
 - Active Listening: Explain how listening enhances effective verbal communication.
 - Asking Open-Ended Questions: Highlight the value of promoting dialogue.

Non-Verbal Communication Skills (20 minutes)

- Discuss the impact of non-verbal cues on communication:
 - Body Language: Explain how gestures, posture, and eye contact influence messages.
 - Facial Expressions: Address the role of facial cues in conveying emotions.
 - Paralinguistic Elements: Highlight the significance of tone, pitch, and pace.

Break (10 minutes)

Interactive Group Activity: Non-Verbal Communication Exercises (30 minutes)

- Divide participants into pairs or small groups.
- Assign each group a scenario (e.g., negotiation, conflict resolution).
- Groups will role-play using only non-verbal cues to convey their messages.
- Debrief the activity, discussing the challenges and insights gained.

Applying Communication Skills in Professional Settings (20 minutes)

- Discuss the application of enhanced communication skills in professional contexts:
 - Workplace Communication: Explain how effective communication enhances collaboration.
 - Leadership: Highlight the role of communication in effective leadership.

Developing Confidence in Communication (15 minutes)

- Guide participants in building confidence:
 - Positive Self-Talk: Address the importance of self-assurance in communication.
 - Practice and Feedback: Explain how practice leads to improvement.

Q&A and Discussion (15 minutes)

• Open the floor for participants to ask questions, share experiences, and discuss challenges and insights related to communication skills.

Action Plan and Closing (10 minutes)

- Encourage participants to create an action plan for practicing and enhancing their communication skills.
- Summarize the key takeaways from the workshop, emphasizing the potential impact of effective communication.
- Express gratitude to the participants for their commitment to becoming more skilled communicators.

By the end of this workshop, participants will have gained practical skills and insights into improving both their verbal and non-verbal communication skills. They will be empowered to communicate more confidently and effectively in various personal and professional situations, enhancing their relationships and overall impact.

C8. WORKSHOP TITLE: COMMUNICATION CHALLENGES

NAVIGATING

INTERCULTURAL

Introduction:

In today's interconnected world, the ability to navigate intercultural communication challenges is essential for young individuals. This section of the tutorial aims to provide practical guidance and strategies to effectively communicate across cultural boundaries. By developing intercultural communication skills, we empower young people to foster understanding, build bridges between cultures, and promote inclusivity within diverse communities.



Workshop Objectives:

- 1. To equip participants with the skills to effectively communicate and collaborate across cultures.
- 2. To explore the importance of cultural awareness and sensitivity in intercultural interactions.
- 3. To inspire participants to build bridges and foster understanding in diverse cultural settings.


Agenda:

Introduction (10 minutes)

- Welcome participants and create an atmosphere of curiosity and respect for cultural diversity.
- Introduce the workshop's objectives, highlighting the significance of intercultural communication.
- Share a story that illustrates the transformative power of bridging cultural gaps.

Understanding Intercultural Communication (15 minutes)

- Define intercultural communication and its importance:
 - Building Relationships: Explain how effective intercultural communication fosters connections.
 - Conflict Resolution: Discuss how cultural differences can lead to misunderstandings.



Cultural Awareness and Sensitivity (20 minutes)

- Present the importance of cultural awareness:
 - Stereotypes and Bias: Address the dangers of relying on stereotypes in intercultural interactions.
 - Empathy: Explain how empathy contributes to cultural sensitivity.

Recognizing Communication Styles (20 minutes)

- Discuss variations in communication styles across cultures:
 - Direct vs. Indirect Communication: Highlight differences in expressing thoughts and emotions.
 - High vs. Low Context Communication: Explain how context affects the clarity of messages.

Break (10 minutes)

Interactive Group Activity: Cultural Communication Scenarios (30 minutes)

- Divide participants into groups.
- Provide each group with a cultural communication scenario.
- Groups will discuss and present how they would navigate the given scenario, considering cultural nuances.
- Debrief the activity, sharing insights and strategies.

Addressing Intercultural Misunderstandings (20 minutes)

- Discuss common challenges and how to address them:
 - Misinterpretation of Non-Verbal Cues: Explain how gestures can differ in meaning.
 - Language Barriers: Highlight the importance of clear and respectful communication.

Developing Effective Intercultural Communication Skills (15 minutes)

- Guide participants in developing key skills:
 - Active Listening: Explain how listening enhances cross-cultural understanding.
 - Open-Mindedness: Address the value of being receptive to different perspectives.

Q&A and Discussion (15 minutes)

• Open the floor for participants to ask questions, share experiences, and discuss challenges and insights related to intercultural communication.

Action Plan and Closing (10 minutes)

- Encourage participants to create an action plan for practicing effective intercultural communication.
- Summarize the key takeaways from the workshop, emphasizing the potential impact of cultural awareness.
- Express gratitude to the participants for their commitment to bridging cultural gaps.

By the end of this workshop, participants will have gained practical skills and insights into effectively navigating intercultural communication challenges. They will be empowered to communicate more respectfully, adapt to diverse cultural contexts, and build bridges of understanding across cultures.

D8. WORKSHOP TITLE: STRENGTHENING NETWORKING AND COLLABORATION ABILITIES

Introduction:

Networking and collaboration skills are vital for young individuals seeking to thrive in today's interconnected professional world. This section of the tutorial aims to provide practical guidance and strategies to strengthen networking and collaboration abilities. By developing these skills, young professionals can expand their professional connections, foster fruitful partnerships, and enhance their career prospects.



Workshop Objectives:

- 1. To equip participants with the skills to build and maintain effective professional networks.
- 2. To explore strategies for fostering collaboration and synergy among diverse individuals.
- 3. To inspire participants to enhance their networking and collaboration skills for personal and professional growth.

Agenda:

Introduction (10 minutes)

- Welcome participants and set a tone of enthusiasm for building connections and collaborating.
- Introduce the workshop's objectives, highlighting the significance of networking and collaboration.
- Share a success story that illustrates the transformative power of effective networking and collaboration.

Understanding Networking and Collaboration (15 minutes)

- Define networking and collaboration and their importance:
 - Building Opportunities: Explain how effective networking leads to new possibilities.
 - Synergy: Discuss how collaboration amplifies collective efforts.



Building a Strong Professional Network (20 minutes)

- Present key strategies for building and maintaining a professional network:
 - Networking Goals: Discuss setting clear goals for networking activities.
 - Authentic Connection: Explain the value of building genuine relationships.
 - Active Engagement: Address the importance of participating in networking events and communities.

Effective Communication for Networking (20 minutes)

- Discuss communication strategies for successful networking:
 - Elevator Pitch: Explain how to succinctly introduce oneself and one's goals.
 - Active Listening: Highlight how listening contributes to building meaningful connections.

Break (10 minutes)

Interactive Group Activity: Networking Role-Play (30 minutes)

- Divide participants into pairs.
- Assign each pair a networking scenario.
- Partners will role-play networking interactions, applying communication strategies.
- Partners will switch roles, fostering experiential learning.

Fostering Collaborative Relationships (20 minutes)

- Discuss strategies for effective collaboration:
 - Shared Vision: Address the importance of aligning goals and values.
 - Clear Roles: Explain the significance of defining roles and responsibilities.
 - Conflict Resolution: Highlight the role of open communication in resolving conflicts.

Overcoming Networking Challenges (15 minutes)

- Address common challenges in networking and collaboration:
 - Shyness and Introversion: Discuss strategies for overcoming social barriers.
 - Time Management: Explain how to balance networking with other commitments.

Q&A and Discussion (15 minutes)

• Open the floor for participants to ask questions, share experiences, and discuss challenges and insights related to networking and collaboration.

Action Plan and Closing (10 minutes)

- Encourage participants to create an action plan for expanding their professional network and fostering collaborations.
- Summarize the key takeaways from the workshop, emphasizing the potential impact of effective networking and collaboration.
- Express gratitude to the participants for their commitment to enhancing their networking and collaboration skills.

By the end of this workshop, participants will have gained practical skills and insights into building strong networks and fostering collaborations. They will be empowered to create meaningful connections, leverage their network for growth, and contribute effectively to collaborative endeavors.

Conclusion:

By strengthening networking and collaboration abilities, young professionals can unlock opportunities, expand their professional horizons, and cultivate meaningful connections. These skills empower them to navigate the complexities of the professional world and forge productive collaborations that contribute to personal and career success.

In conclusion, this comprehensive methodology book serves as a beacon of inspiration and knowledge for young professionals and workers committed to empowering their communities. Throughout its pages, we have delved into a wide range of themes and topics, offering practical insights and strategies that can be applied in real-world contexts.

From understanding diverse learning needs and styles to promoting participatory and student-centered learning approaches, we have provided a solid foundation for creating inclusive educational programs. By adapting teaching methodologies and activities, we can ensure that every individual, regardless of their background or abilities, has equal opportunities to thrive. The exploration of online mentoring and education platforms has showcased the power of technology in expanding the reach of youth work. We have delved into the intricacies of digital safety and privacy, equipping readers with the necessary tools to navigate this rapidly evolving landscape responsibly.

Addressing the complex challenges of social work and migration, we have highlighted the importance of fostering empathy, promoting social inclusion, and nurturing a sense of belonging for all individuals, regardless of their cultural backgrounds. By empowering young people with financial literacy skills, we are enabling them to make informed decisions, build secure futures, and contribute to the economic well-being of their communities.

The lessons on peace education and conflict resolution have underscored the critical role of law and justice in establishing sustainable peace. Through interactive workshops and engaging methodologies, we can equip youth with the knowledge and skills needed to become active agents of positive change, fostering harmony and understanding in their communities.

Conclusion:

Furthermore, by designing effective social campaigns, harnessing the power of storytelling and compelling messaging, and mobilizing communities for collective action, we can raise awareness, ignite conversations, and create lasting impact. The integration of innovative methodologies and approaches, combined with the utilization of technology for creative youth work practices, empowers young professionals to navigate the ever-changing landscape of community development.

By promoting entrepreneurial skills and mindset, we unlock the potential for young people to drive economic growth, create employment opportunities, and nurture innovation. Moreover, by creating spaces for experimentation and learning, we encourage continuous growth and development, fostering a culture of lifelong learning among youth.

Effective communication lies at the heart of successful community empowerment. Through active listening, empathy, and the enhancement of verbal and non-verbal communication skills, we can build meaningful connections, bridge cultural divides, and foster a sense of unity. Navigating intercultural communication challenges becomes an opportunity for growth, broadening our perspectives and enriching our interactions.

Finally, by strengthening networking and collaboration abilities, we lay the foundation for sustainable partnerships and collective impact. Engaging relevant stakeholders and organizations enhances the effectiveness of our efforts, fostering a collaborative spirit that drives positive change at a broader scale.

As we conclude this methodology book, we encourage all readers to embrace its teachings, integrate the strategies within their work, and continuously adapt them to the unique needs of their communities. Remember, empowerment starts with you, and every action, no matter how small, has the power to create a ripple effect of positive transformation.

Let this book be a constant companion in your journey as a changemaker, an advocate for empowerment, and a catalyst for community development. Together, let us strive towards building inclusive, resilient, and thriving communities that uplift the voices and aspirations of every individual.